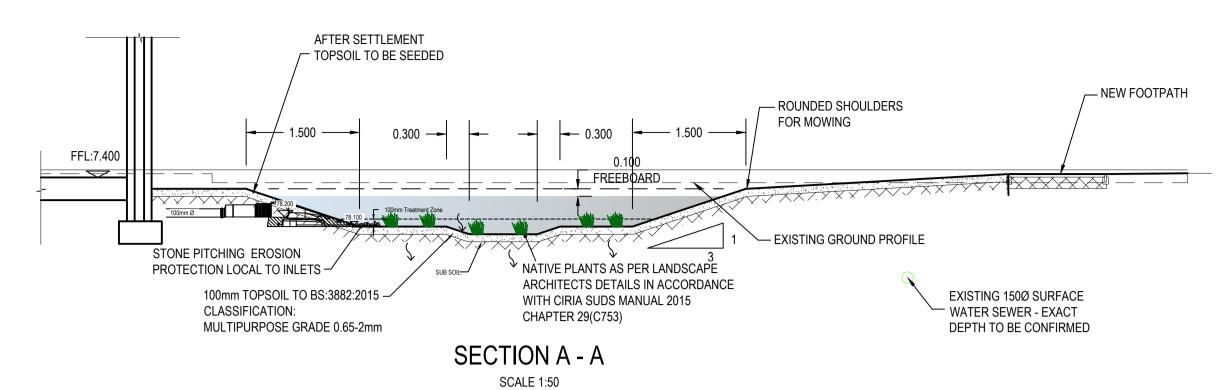


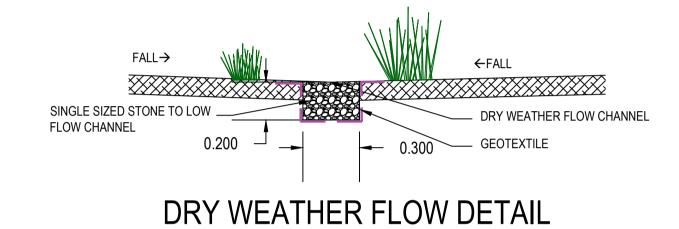
## PLAN ON BIO-RETENTION AREA - E SCALE 1:100

0 1000 2000 3000 4000 5000 mm SCALE 1:100

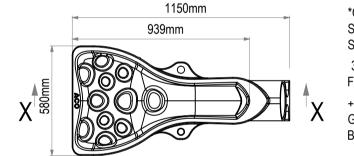


BIO-RETENTION AREA IMAGE



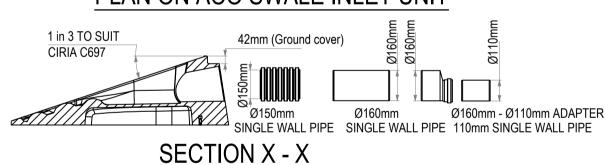


SCALE 1:20



\*GRATING KIT CONTAINS 1 X GRADE 304
STAINLESS STEEL MESH GRATING (MESH
SIZE IS 42mm),
3 X ANCHORS, 3 X WASHERS AND 3 X
FIXING SCREWS
+ GROUND ANCHOR KIT CONTAINS 2 X
GROUND ANCHORS, 2 X WASHERS AND 2 X
BOLTS

## PLAN ON ACO SWALE INLET UNIT



DETAIL A - ACO INLET UNIT

GENERAL NOTES:

- ALL DIMENSIONS ARE IN MILLIMETRES UNLESS NOTED OTHERWISE.
- 2. ALL LEVELS ARE SHOWN IN METRES UNLESS NOTED OTHERWISE.
- 3. DO NOT SCALE FROM THE DRAWING. USE FIGURED DIMENSIONS ONLY.
- 4. ANY DISCREPANCIES TO BE REPORTED IMMEDIATELY TO THE ENGINEER.
- 5. THIS DRAWING TO BE READ IN CONJUNCTION WITH ALL RELEVANT ARCHITECTS, ENGINEERS, SUBCONTRACTORS AND SPECIALISTS DRAWINGS AND SPECIFICATIONS.
- 6. FIGURED DIMENSIONS ONLY TO BE USED. ANY QUERIES OR DISCREPANCIES TO BE REFERRED TO THE ENGINEER (VALE CONSULTANCY) IMMEDIATELY.
- 7. THIS DRAWING IS TO BE READ IN CONJUNCTION WITH VALE DRAWING No. 10511/500



	Ь			0.					
10	RGP	LR		11.03	PRELIMINA	RYISSUE			
rev.	drawn	chkd.	apprvd.	date	description				
Clie	nt								
,,		<b>-</b>							
IN	1S	PII	₹Ε	: D	ESIGN				
Dra	: +								
Proj	•		)F	ΝT	IAL DEV	/FI OPI	/FNT		
-			, –	I V		CLOPI	VIII I		
				<b>२</b> (	SLAMOE	RGAN H	IOTEL		
F	OF	RM	EF		GLAMOF WI	RGAN F	IOTEL		
F(	OF OF	RM	EF		GLAMOF WL	RGAN F	IOTEL		
F(P)	OF OF	RM RT	HC	CA	WL		IOTEL		
F(P)	OF OF	RM RT	HC ET	CA EI		REA 1			
F(P)	OF OF	RM RT	HC ET	CA EI	WL NTION A	REA 1			
F(P)	OF OF	RM RT	HC ET	CA EI	WL NTION A	REA 1			
F(P)	OF OF	RM RT	HC ET	CA EI	WL NTION A ICTION [	REA 1 DETAIL	S		
F(P)	OF OF	RM RT	HC ET	CA EI	WL NTION A ICTION I	REA 1 DETAIL	s Sult	and	
F(P)	OF OF IO ON	RMRT	ETTF	EIRU	NTION A ICTION E	REA 1 DETAIL	S Sult	an(	RS
F(P)	OF OF ON ON	RMRT	ET TF	CA TEI RU	WL NTION A ICTION I	REA 1 DETAIL	SUIT	CF35 5	LJ.
F(P)	OF OF IO ON	RMRT	ET TF	EIRU Park	Vale	REA 1 DETAIL	Sultuctural E	CF35 5	LJ. D.uk
F(P) Title B C	OF OF IO ON	RM RT RINS	ET TF	EIRU Park	Vale  CONSULTING	CONCIVIL & STR	Sultuctural E	CF35 5	LJ. D.uk
F(P) Title B C	OF OF OF ON ON	RM RT RINS	ET TF	EIRU Park	Vale CONSULTING CONSUL	CONCIVIL & STR ad, Pencoed enquiries@	Sultuctural E	CF35 5	LJ. D.uk
Fittle B C C	OF OF OF ON ON	RM RT RINS Bocane:	ET TF	Park 56 8	Vale CONSULTING 363794 Email: drawn RGP	CONCIVIL & STR ad, Pencoed enquiries@	Sultuctural E	CF35 5	LJ. D.uk
Fittle B C C	29 I O O N O N O N O N O N O N O N O N O N	RM RT RINS Bocane:	ET TF	Park 56 8	Vale CONSULTING 363794 Email: drawn RGP	CONCIVIL & STR ad, Pencoed enquiries@ checked	Sultuctural E	CF35 5	LJ. b.uk

ORIGINAL DRAWING SIZE 841 x 594